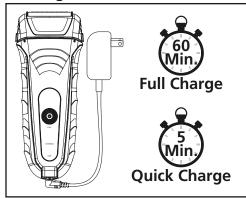
Wahl Lithium•Ion® Shaver Quickstart Guide

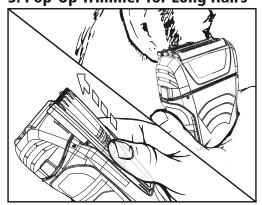
1. Charge Unit



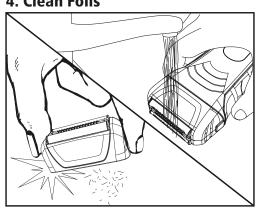
2. Disable/Enable Travel Lock



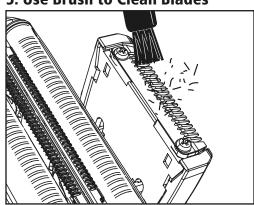
3. Pop-Up Trimmer for Long Hairs*



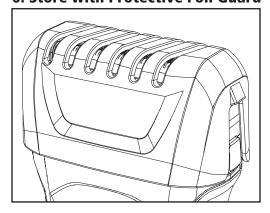
4. Clean Foils



5. Use Brush to Clean Blades*



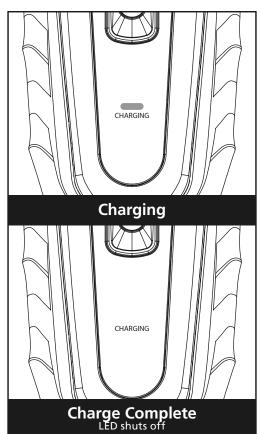
6. Store with Protective Foil Guard



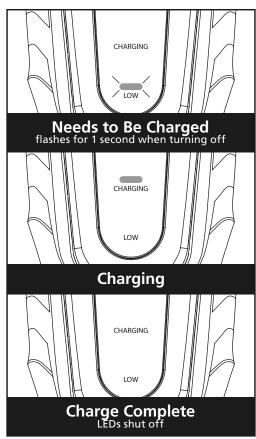
If you are a first-time electric shaver user, or changing from another brand, there will be a 2 to 3 week (or less) adjustment period while your face and beard adapts to the new foil.

Charging Your Wahl Lithium•Ion® Shaver

MODELS WITH 1 LED



MODELS WITH 2 LEDS



MODELS WITH 5 LEDS

